

360° HEALTH LIVE MONITORING for FRP

TASNEE ASSET INTEGRITY JOURNEY TASNEE LIPTU





2004 SAP Deployment

Deployed SAP as frontline CMMS for management of maintenance work



2004-2010 PM Program Development

Focused efforts for the development PM job for all assets



2010-2016 Asset Reliability Initiative

- Introduction of APM-Meridium
- Integrated APM with SAP
- Development of reliability Procedure



2016-2018 Asset Reliability Implementation

- · Reinforced Reliability Manual and deployed best practices
- Introduced focus group of SMEs
- Implement all APM Methodologies



2018-2020 Asset Reliability Improvement


- Review developed PM for Critical Assets
- Identify/Eliminate Performance Killers, Bad Actors
- Reinforcement All APM Modules and ensuring full utilization

2004



2021 and Beyond Best In class **Manufacturing Excellence**

- Apply for ISO 55000 Certificate
- Implement Life Cycle Costing
- Initiate Industry 4.0 Digitalization and IoT Program



// التصنيةTASNEE

DIGITALIZATION AT TASNEE





Value driven approach to realize the assets value and ensure proper resource utilization



Support working together and engagement culture within all TASNEE complex



Innovative Technologies towards Implementing Operational Excellence strategies



Competitive advantage for TASNEE through more Effective and efficient manner





TASNEE DIGITAL TRANSFORMATION PROGRAM



Conversion of data into digital form. It is essential to first move from document-centric to data-centric information gathering.

Conversion of the digitized data into higher value information, and where feasible, automated improvements

Transformation of work enabled by digitalization.
Digitalization by itself does not produce enough value.

Acceleration of digital transformation

Make Digital Transformation a business priority, not an IT project.

Start the transformation by creating a strategic digital roadmap, visibly supported by Executive.

Think BIG but start small

– create a proof of concept
with high ROI in selected area.

TASNEELipül

Policy

Manager

ASSET HEALTH MANAGEMENT

Asset Health Manager combines health indicators from process historian along with work histories to provides the ability to respond and initiate action to the warnings and alarms through Recommendation Management.

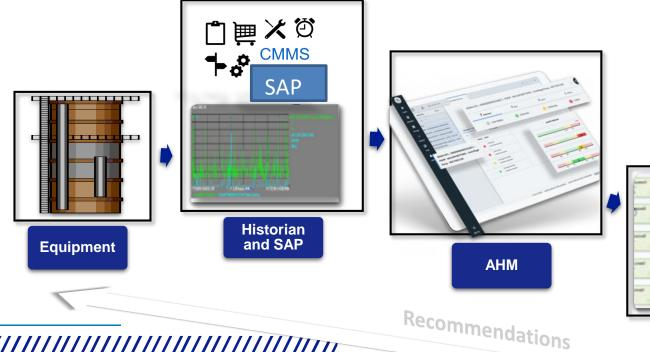
Sequence of Workflow

Condition data checked periodically through inspection or activities, such as PM compline

Excursion events monitored directly from a process historian

Inclusion of Asset performance history, such as key performance indicators (KPIs)

Defined high and low criteria for warning and alarm conditions to take the appropriate follow-up and action



Classification: Tasnee - General Information

COOLING WATER SYSTEM DASHBOARDOVERVIEW

CW SYSTEM DASHBOARD

// التصنية TASNEE

- **Collect data**
- **Display**
- **Analyze**
- Act

Provides overall health of cooling Water system





actions

Display and Analyze

- Risk Scores
- Availability (MTBF)
- Alerts
- System/component/
- Parameter views



COOLING WATER SYSTEM DASHBOARD

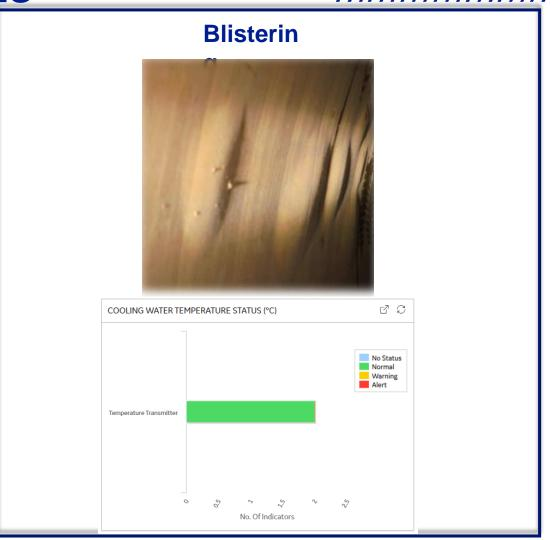


Classification: Tasnee - General Information

COOLING WATER FAILURE MODES

التصنيةTASNEE







Each failure mode was linked with related sensors and ranges defined to create early warning before actual failure

Classification: Tasnee - General Information

COOLING WATER RISK SCORE








Each failure mode was linked with related sensors and ranges defined to create early warning before actual failure

التطنيةTASNEE

COOLING WATER FAILURE MODES



Each failure mode was linked with related sensors and ranges defined to create early warning before actual failure

COOLING WATER RISK SCORE





Score (S)		Weights (W)							
		Pressure (5 Nos)	Temperature (2Nos)	Vibration (10 Nos)	Flow (5 Nos)	Analyzer (7 Nos)	Inspection (4 Nos)	Operator Round (3 Nos)	Water Quality (8 Nos)
		15	10	5	10	25	15	10	10
Normal	1	Score for each category is selected based on highest score among all the							

$$\begin{aligned} & Overall \, Risk \, index = \, \sum \left(\frac{weight}{\overline{score}} \right) \\ &= \frac{w_{Press}}{S_{Press}} + \frac{w_{Temp}}{S_{Temp}} + \frac{w_{Vib}}{S_{Vib}} + \frac{w_{Flow}}{S_{Flow}} + \frac{w_{Ana}}{S_{Ana}} + \frac{w_{Insp}}{S_{Insp}} + \frac{w_{Opr}}{S_{Opr}} + \frac{w_{water \, Q}}{S_{water \, Q}} \end{aligned}$$



Lower value indicates HEALTH IS DETERIORATING AND RISK IS INCREASING



Warning

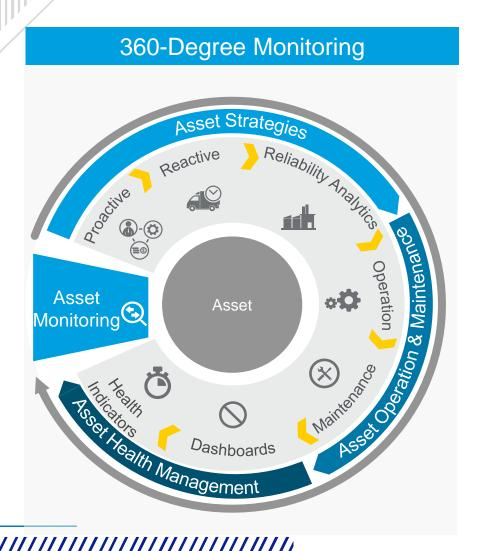
Alert

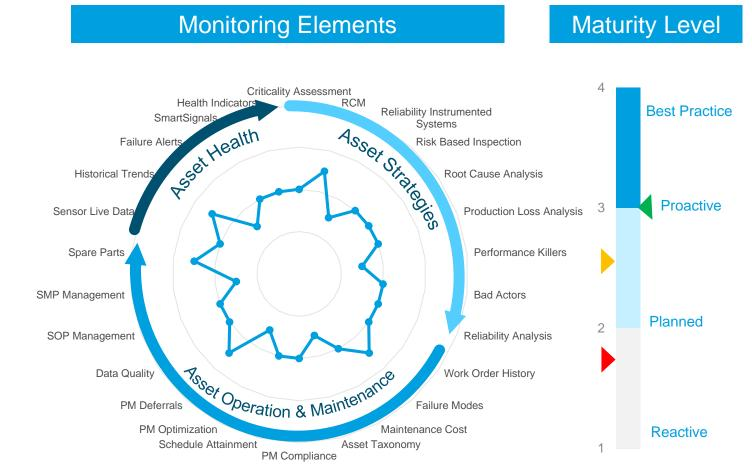
Higher value indicates BETTER HEALTH

given sensors for that category

360 MONITORING COOLING WATER SYSTEM







360 MONITORING COOLING WATER **SYSTEM**



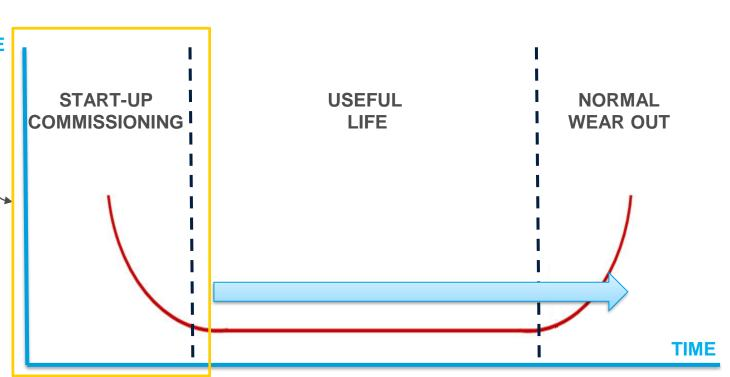
FAILURE RATE

DEAD ON ARRIVAL

We can reduce this impact by having Suitable specifications and adequate design tolerances

but even the best design intent can fail to cover all possible interactions of components in operation





BATHTUB CURVE

still best tested design intent can fail due to improper Installation, assembly, precommissioning, Commissioning ..etc



Also Successfully commissioned design QA/QC intent can fail due to improper startup, run & maintain activities

Asset Strategies

360 Degree

Monitoring

Asset Health Management

13

Maintenance

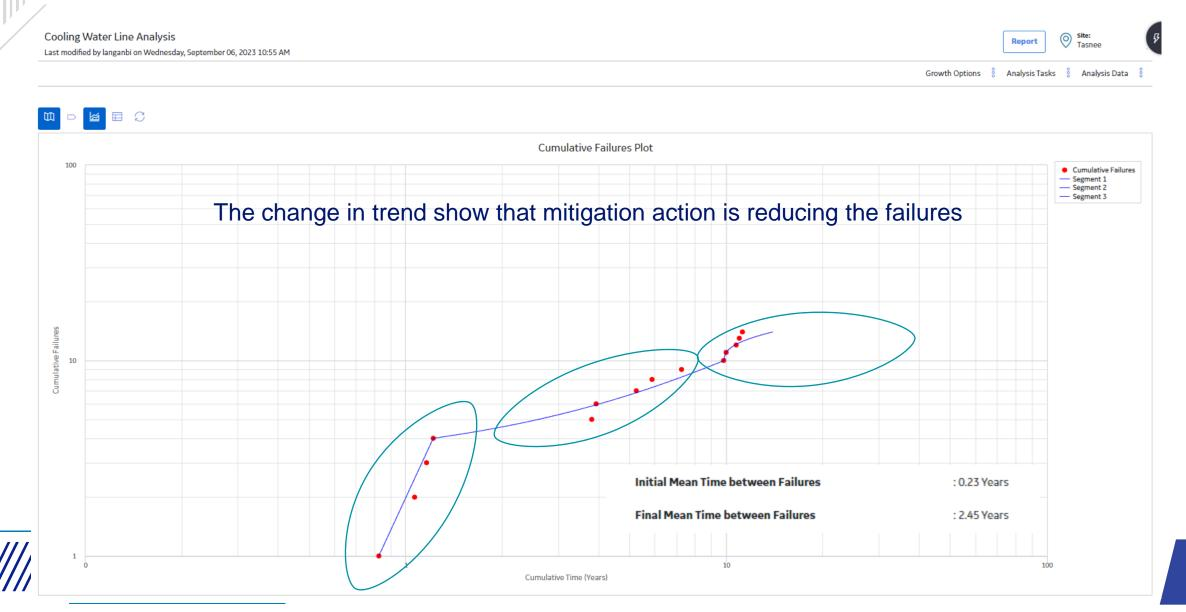
Performance

Operation

Performance

COOLING WATER RISK SCORE







TASNEELIAIII